

(ESTD. 1956)

G.T. ROAD, PANIPAT-132103 (HARYANA)

(Affiliated to Kurukshetra University, Kurukshetra) Feedback Report

2020-21



Category

: Teachers' Feedback

Feedback Type

: Blended

: 65

Number of Teachers who recorded feedback Number of Teachers who recorded feedback online

: 54

Number of Teachers who recorded feedback offline


: 11

Number of questions attempted

: 15

Levels of rating scal	e for the measurement	of the feedback and the	eir values:
Strongly Agree	Partially Agree	Partially Disagree	Strongly Disagree
4	3	2	1

SI No	Measure	Mean
31 10	Accessible and supportive administration	3.9385
2	Provision of scholarships to meritorious students	3.9231
3	Sufficient number of prescribed books in the library	3.7538
4	Conducive environment for teaching	3.9077
5	Teacher- friendly administration	3.8615
6	Skilled management of the library	3.9231
7	Proper organization of tests and examinations	3.9538
8	Co-operation among teachers for college activities	3.9231
9	Respect for social and moral values	3.8615
10	Good infrastructural facilities in the college	3.5538
11	Adequate classrooms and furniture	3.6923
12	Freedom to express ideas and opinions	3.8462
13	Encouragement to organize and participate in	
	seminars / conferences / workshops /symposia	4.0000
14	Supportive staff of the library / labs /office	3.9846
15	Organization of extra-curricular and sports activities	3.9385
	Over All (Sum Total)	3.8626



Based on the above table and the chart it is evident that on all the parameters the means of teachers' responses have been above 3.5. The highest mean score was for serial number 13 which means that the teachers were encouraged to organize and participate in different webinars and conferences. The minimum score 3.5538 is for infrastructural facilities in the college. Constant efforts in this direction can improve the score. The report has been transferred to the IQAC for further discussions and deliberations.

Action Taken Report on Teachers' Feedback

- ✓ This time, a more structured feedback was obtained for identifying the strengths and weaknesses of the college.
- ✓ The feedback was obtained in blended mode using Google forms and by circulating the feedback forms. The Google forms were sent to the teachers through Whatsapp groups.
- ✓ This year 65 teachers' feedback forms were collected.
- ✓ The collected feedback was put before the IQAC of the college for further analysis
 and discussion and finally the feedback report was recommended by the IQAC for
 uploading on the website of the college.
- ✓ Head of each department will get computer and internet facility.
- ✓ More computers, projectors and printers will be purchased.

internal Quality Assurance Ceil

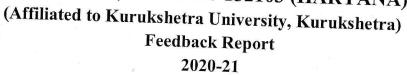
I.B. College, PANIPAT

I.B. (P.G.) College, Panipat



(ESTD. 1956)



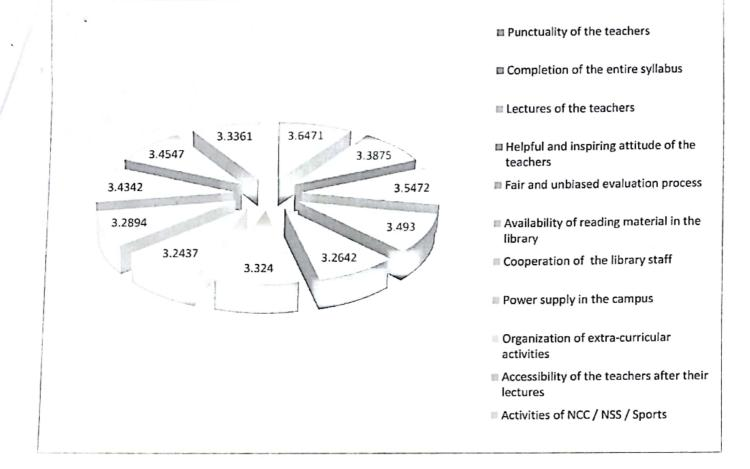




Category	Chalant I Date
Feedback Type	: Students' Feedback
	: Blended
Number of Students who recorded feedback	: 1071
Number of Students who provided feedback online	: 877
Number of Students who provided feedback offline	: 194
Number of questions attempted	
1	: 11

Eventle	le for the measurement	of the feedback and	their values:
Excellent	Very Good	Good	Average
4	3	2	1

SI No	Measure	Mean
1	Punctuality of the teachers	
2	Completion of the entire syllabus	3.6471
3	Lectures of the teachers	3.3875
4	Helpful and inspiring attitude of the teachers	3.5472
5	Fair and unbiased evaluation process	3.4930
6	Availability of reading material in the library	3.2642
7	Cooperation of the library staff	3.3240
8	Power supply in the campus	3.2437
9	Organization of extra-curricular activities	3.2894
10	Accessibility of the teachers after their lectures	3.4342
	Activities of NCC / NSS / Sports	3.4547
	Over All (Sum Total)	3.3361
	over thi (Sum Total)	3.4019



Based on the above table and chart it is evident that on all the parameters the means of students' responses have been above 3, which means they are satisfied with curriculum delivery. Additionally, the highest mean 3.6471 was for the punctuality of the teachers. The minimum scores regarding serial number 7 can be enhanced through persistent efforts. The report has been transferred to the IQAC for further discussions and deliberations.

Action Taken Report on Students' Feedback

- ✓ This time, a more structured feedback was obtained for identifying the strengths and weaknesses of the college especially related to the curriculum and evaluation.
- ✓ The feedback was obtained in blended mode using Google forms and by circulating the feedback forms. The feedback forms were sent to the students through Whatsapp groups.
- ✓ The collected feedback was put before the IQAC of the college for further analysis and discussion and finally the feedback report was recommended by the IQAC for uploading on the website of the college.
- ✓ This year 1071 students' feedback forms were collected.
- ✓ A new generator set and a new transformer will be installed.
- ✓ The number of members of the library staff will be increased.
- ✓ Separate washrooms for the students of Commerce Block will be provided.
- ✓ Following certificate courses will be introduced:
- Food Processing
- o Fashion Designing
- Digital Marketing
- ✓ Following certificate courses will be continued:
- Tally Certificate Course
- English Communication and Soft skills

Artificial Intelligence

Internal Quality Assurance

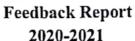
I.B. College, PANIPAT



(ESTD. 1956)









Category : Parents' Feedback

Feedback Type : Blended

Number of Parents who recorded feedback : 885

Number of Parents who provided feedback online : 776

Number of Parents who provided feedback offline : 109


Number of questions attempted : 09

Levels of rating scale for the measurement of the feedback and their values:

Excellent Very Good Good Average

4 3 2 1

SI No	Measure	Mean
1	Discipline among students	3.5401
2	Overall environment of the college	3.2599
3	Care of the academic needs of the students	3.1989
4	Teachers' competency	3.4056
5	Sharing of the activities of the college by your ward	3.1582
6	Information about your ward's progress	3.1706
7	Your visit to the college	3.0644
8	Career guidance and placement facilities	3.0859
9	Extracurricular and Sports activities	3.0124
	Over All (Sum Total)	3.2107



Based on the above table and the chart it is evident that on all the parameters the means of parents' responses have been above 3, which means that the parents are satisfied with the overall environment of the college. Some of the parameters are to be improved. The feedback team suggests to organize more sports activities in the college to enhance the rating further. The report has been transferred to the IQAC for further discussions and deliberations.

Action Taken Report on Parents' Feedback

- ✓ This time, a more structured feedback was obtained for identifying the strengths and weaknesses of the college.
- ✓ The feedback was obtained in blended mode using Google forms and by circulating the feedback forms. The Google forms were sent to the parents through Whatsapp groups.
- ✓ This year 885 parents' feedback forms were collected.
- ✓ The collected feedback was put before the IQAC of the college for further analysis
 and discussion and finally the feedback report was recommended by the IQAC for
 uploading on the website of the college.
- ✓ A new hall in Commerce Block will be provided to arrange more extra-curricular activities.
- ✓ Sports facilities will be enhanced.
- ✓ Special fee waiver policy will be implemented for sports persons and fatherless students.

Co-ordinator Uniternal Quality Assurance Cell

I.B. College, PANIPAT

I.B. (P.G.) College, Panipal



(ESTD. 1956)

G.T. ROAD, PANIPAT-132103 (HARYANA)

(Affiliated to Kurukshetra University, Kurukshetra)

Feedback Report 2020-21



Category

: Alumni's Feedback

Feedback Type

: Blended

Number of Alumni who recorded feedback

: 243

Number of Alumni who recorded feedback online

: 63

Number of Alumni who recorded feedback offline

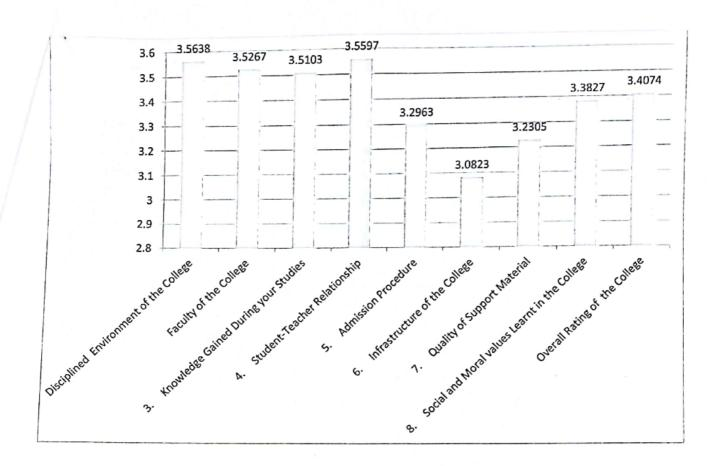
: 180

Number of questions attempted

: 09

Levels of rating scal	e for the measurement	t of the feedback and	their values:
Excellent	Very Good	Good	Average
4	3	2	1

SI No	Measure	Mean
1	Disciplined Environment of the College	3.5638
2	Faculty of the College	3.5267
3	Knowledge Gained During your Studies	3.5103
4	Student-Teacher Relationship	3.5597
5	Admission Procedure	3.2963
6	Infrastructure of the College	3.0823
7	Quality of Support Material	3.2305
8	Social and Moral values Learnt in the College	3.3827
9	Overall Rating of the College	3.4074
	Over All (Sum Total)	3.3955



Based on the above table and the chart it is evident that on all the parameters the means of alumni responses have been above 3.0 which means they are satisfied. However, the highest mean score was for Sr. No. 1 which means that the discipline and environment of the college is highly appreciable. The lowest mean score is for the infrastructure of the college which can be enhanced by constant efforts. The report has been transferred to the IQAC for further discussions and deliberations.

Action Taken Report on Feedback of Alumni

- ✓ This time, a more structured feedback was obtained for identifying the strengths and weaknesses of the institution.
- ✓ The feedback was obtained in blended mode using Google forms and by circulating the feedback forms. The Google forms were sent to the alumni through Whatsapp groups.
- ✓ This year the feedback was collected from 243 alumni.
- ✓ The collected feedback was put before the IQAC of the college for further analysis and
 discussion and finally the feedback report was recommended by the IQAC for uploading
 on the website of the college.
- ✓ More alumni will be contacted and motivated to take part in the activities of the college.
- ✓ Interactive programmes for alumni will be organized.

Co-ordinator

Internal Quality Assurance Cell

18. College, PANIPAT

Rrincipal

I.B. P.G.) College-Panipal



(ESTD. 1956)

G.T. ROAD, PANIPAT-132103 (HARYANA)

(Affiliated to Kurukshetra University, Kurukshetra)

Feedback Report 2020-21



Category

: Employers' Feedback

Feedback Type

: online mode

Number of Employers who recorded feedback

: 03

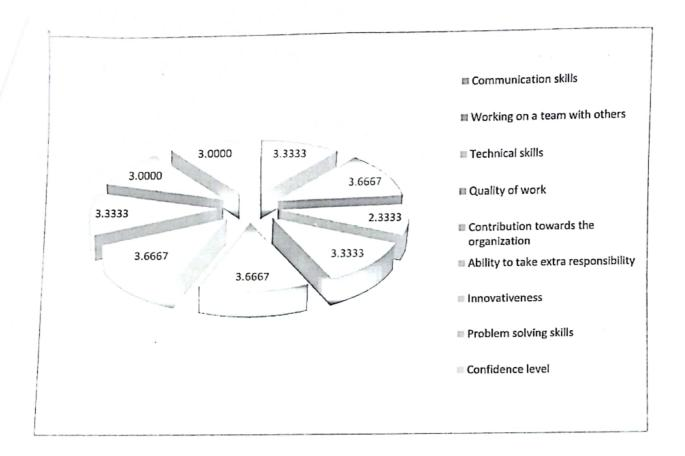
Number of questions attempted

: 09

Levels of rating scale for the measurement of the feedback and their values:

Levels of rating scale	Tor the measurement		
Strongly Agree	Partially Agree	Partially Disagree	Strongly Disagree
Silongly Agree			1
4	3	2	1
-			

SI No	Measure	Mean
1	Communication skills	3.3333
2	Working on a team with others	3.6667
3	Technical skills	2.3333
4	Quality of work	3.3333
5	Contribution towards the organization	3.6667
6	Ability to take extra responsibility	3.6667
7	Innovativeness	3.3333
8	Problem solving skills	3.0000
9	Confidence level	3.0000
	Over All (Sum Total)	3.2593



Based on the above table and chart it is evident that on all the parameters the means of Employers' responses have been near 3, which means they are satisfied with the performance of our students. However, the lowest score was for Serial Number 3, i.e., Technical skills, which can be improved through special focus on technical soundness in the college premises. On the other hand the higher mean value represented by Sr. Nos. (2), (5) and (6) clearly indicate our students' admirable sense of responsibility and team work. The report has been transferred to the IQAC for further discussions and deliberations.

Action Taken Report on Employers' Feedback

- ✓ This time, a more structured feedback was obtained for identifying the strengths and weaknesses of the college.
- ✓ The feedback was obtained digitally using Google forms.
- ✓ Three Employers' feedback forms were collected.
- ✓ The collected feedback was put before the IQAC of the college for further analysis
 and discussion and finally the feedback report was recommended by the IQAC for
 uploading on the website of the college.
- ✓ To enhance technical environment of the college smart classrooms will be installed.
- ✓ Students will be groomed for placements by professional bodies and agencies.

Co-ordinator

Internal Quality Assurance Cell

I.B. College, PANIPAT

I.B. (P.G.) College, Partiest